120-22



# **PRODUCT FEATURES**

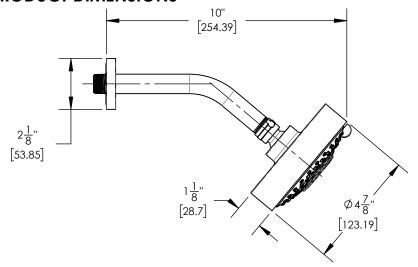
- Style: Transitional
- Collection: Transition
- Temperature Controlled By Pressure Balance
- Lever Handles

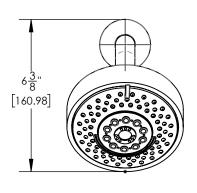
.

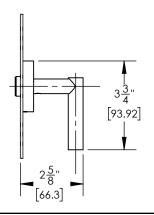
# ■ TECHNICAL DETAILS

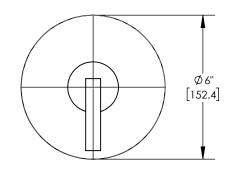
ADA Compliance: Yes
Access Hole Diameter: 5"
Handle Turn Angle: 115°
Installation Type: Wall Mounted
Primary Material: Brass
Valve Material: Ceramic
Flow Restriction: 1.8 gpm
Water Pressure Maximum: 85 PSI
Water Pressure Minimum: 20 PSI
Water Pressure Recommended: 60 PSI

### PRODUCT DIMENSIONS









#### www. phylrich.com

### **CODES & STANDARDS**